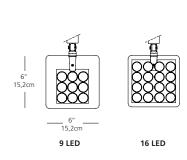


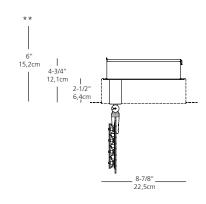
Project:	Type:	
Notes:		

UNA PRO 150 ADJUSTABLE X1 RECESSED SINGLE (NON-IC)

Design Carlotta de Bevilacqua



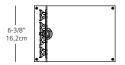




- * Complete installation requires a mounting frame, sold separately (see page 2)
- ** 6" clearance requires for installation

#CAT	LED	HEAD	ССТ	BEAM ANGLE	LENS HOLDER	DRIVER	FINISH
USC-DPU		H1					

QUANTITY	



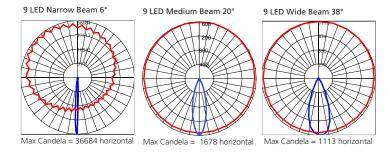
LED	S09 = 09 LED S16 = 16 LED
HEAD	H1 = SINGLE
ССТ	30 = 3000K, 80CRI
Beam angle	NB = Narrow beam 6° MB = Medium beam 20° WB = Wide beam 38°
Lens holder color	C = Clear
Driver	06 = DIM 2 wires (120V only) Phase dimming 08 = 0-10V dimming (UNV)
Finish	W = White/White (powder coat top plate and heatsink)

For different CCT, CRI or driver options, please contact your local Artemide Sales Representative

TECHNICAL DATA:

	80CRI / 3000k					
		9LED			16LED	
Beam angle:	6°	20°	38°	6°	20°	38°
Power consumption:	11W		21W			
Lumen Nominal:	700lm		1270lm		1	
Lumen Delivered:	536	529	517	982	929	915
Efficacy Im/W :	48.7	48.1	47	46.8	44.2	43.6
Efficiency (%):	76%	76%	74%	77%	73%	72%

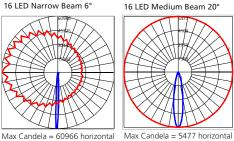
PHOTOMETRIC DATA:

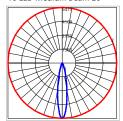


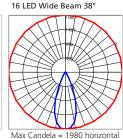
FEATURES:

- The led board is mounted on a rotating aluminum heatsink allowing a 360° orientation horizontally and 180° vertically.
- Lens holders are available in white and black upon request.
- The galvanized steel driver housing.
- Note: for other finishes, please contact your local Artemide sale representative.

us suitable for dry location







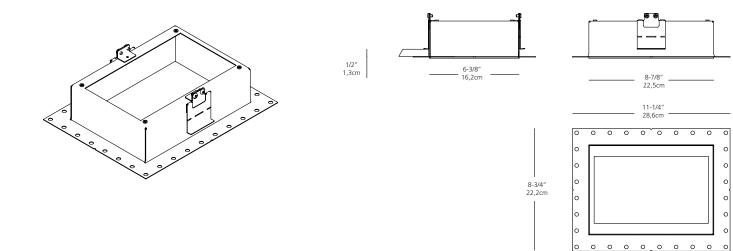
Page: 1/3



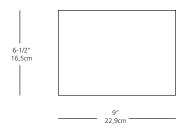
Project:	Type:
Notes:	

MOUNTING FRAME - UNA PRO 150 ADJUSTABLE X1 RECESSED SINGLE (NON-IC)

Design Carlotta de Bevilacqua



CEILING CUT-OUT:



#CAT	FINISH	TEXTURE	QUANTITY
USC-DPUSF1W	WHITE	FINE TEXTURE POWDER COAT	

FEATURES:

- Cold rolled steel housing with powder coat finish.Aligment details available on each sides of the frame for precise aligment.
- Ceiling mounting brackets hold the frame in place without the need of holding it for final adjustment.
- Ceiling brackets can accept ceiling thickness up to 1" (25mm).
- Note: for other finishes, please contact your local Artemide sale representative.



Project:	Type:
Notes:	

UNA PRO ACCESSORIES Design Carlotta de Bevilacqua

Note: Lens kit and Lens Holder Kit are sold separately







 ${\sf Standard}$

Optional

Lens Holder Kit:

#CAT	type	kit	
USC-DPU	LH		



Туре	LH = Lens holder
Kit	4 = for 4 LED 16 = for 16 LED
Color	B = BlackW = WhiteC = Clear

Lens Kit:

#CAT	type	color
USC-DPU	L	



Туре	L = Lens
Kit	4 = for 4 LED 16 = for 16 LED
Color	NB = Narrow Beam 6° MB = Medium Beam 20° WB = Wide Beam 38°